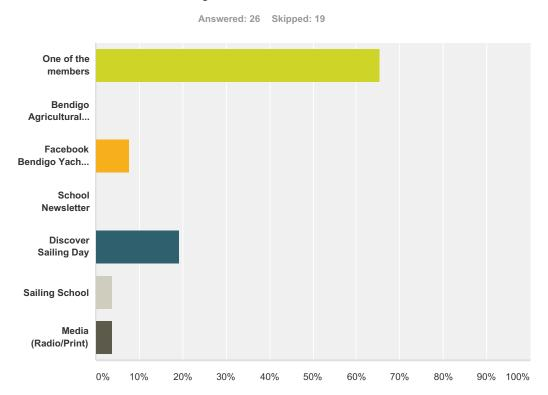


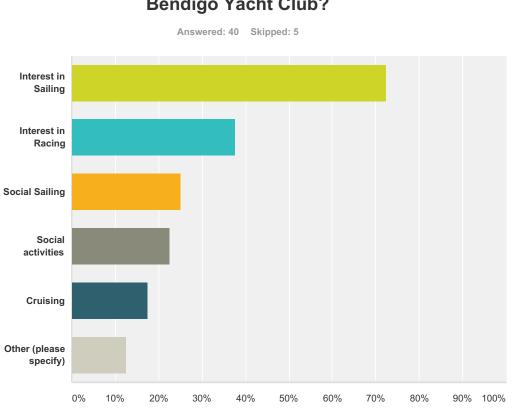
Answer Choices	Responses
New member	<b>9.52%</b> 4
Existing member	<b>90.48%</b> 38
Total	42

### Q1 Are you a new 2016/17 or existing



Answer Choices	Responses	
One of the members	65.38%	17
Bendigo Agricultural Show Display	0.00%	0
Facebook Bendigo Yacht Club page	7.69%	2
School Newsletter	0.00%	0
Discover Sailing Day	19.23%	5
Sailing School	3.85%	1
Media (Radio/Print)	3.85%	1
Total		26

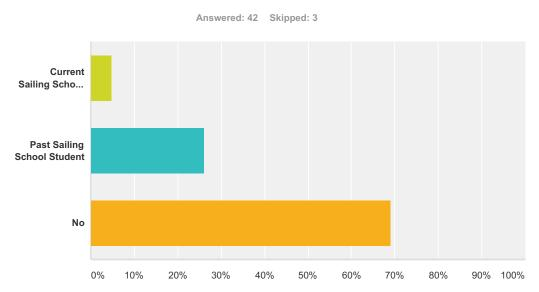
### Q2 How did you learn about the Club?



Answer Choices	Responses	
Interest in Sailing	72.50%	29
Interest in Racing	37.50%	15
Social Sailing	25.00%	10
Social activities	22.50%	9
Cruising	17.50%	7
Other (please specify)	12.50%	5
Total Respondents: 40		

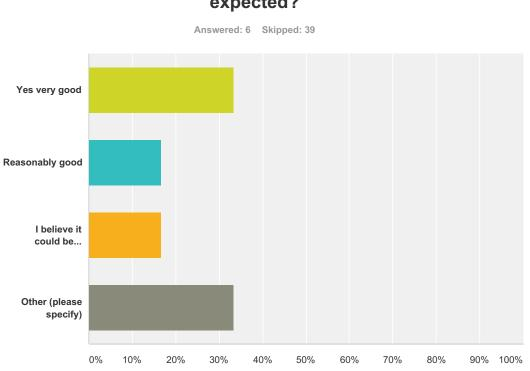
#### Q3 What was your motivation in joining Bendigo Yacht Club?

### Q4 Are you a current or past sailing school student?



Answer Choices	Responses	
Current Sailing School Student	4.76%	2
Past Sailing School Student	26.19%	11
No	69.05%	29
Total		42

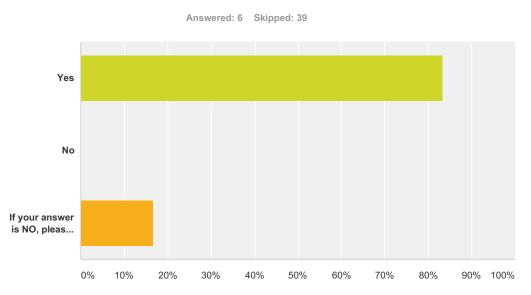
#### Q5 If you came to the club for Sailing School, how did you hear about it?



Answer Choices	Responses	
Yes very good	33.33%	2
Reasonably good	16.67%	1
I believe it could be improved	16.67%	1
Other (please specify)	33.33%	2
Total		6

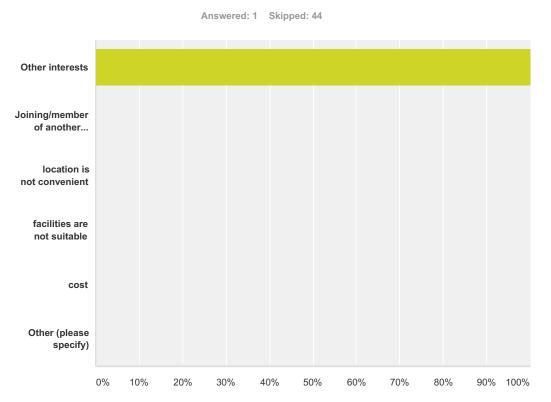
### Q6 Was our training adequate and as you expected?

### Q7 When you have finished sailing school will you continue as a member of of the club?



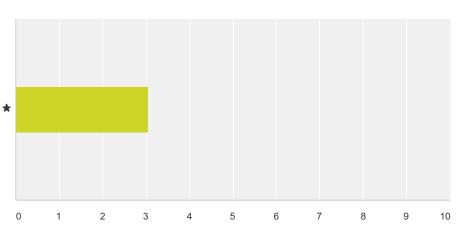
Answer Choices	Responses
Yes	<b>83.33%</b> 5
No	0.00% 0
If your answer is NO, please tell us why?	<b>16.67%</b> 1
Total	6

# Q8 What is your reason for not continuing as a member?



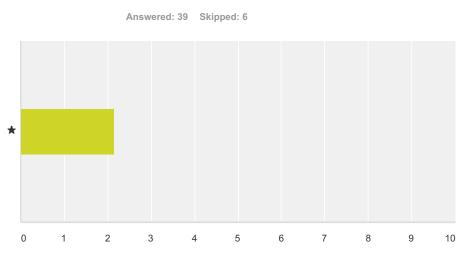
Answer Choices	Responses	
Other interests	100.00%	1
Joining/member of another sailing club	0.00%	0
location is not convenient	0.00%	0
facilities are not suitable	0.00%	0
cost	0.00%	0
Other (please specify)	0.00%	0
Fotal		1

### Q9 Club hall



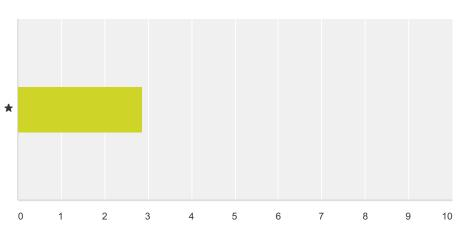
	Poor	Average	Good	Very Good	Excellent	Total	Weighted Average
*	5.00%	20.00%	47.50%	20.00%	7.50%		
	2	8	19	8	3	40	3.05

### Q10 Bathrooms/Changerooms



	Poor	Average	Good	Very Good	Excellent	Total	Weighted Average
*	28.21%	41.03%	20.51%	7.69%	2.56%		
	11	16	8	3	1	39	2.15

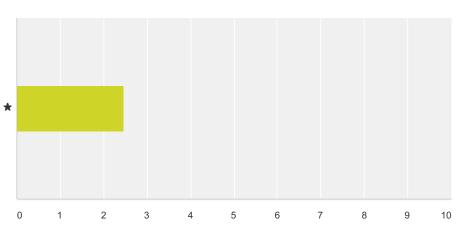
### Q11 Canteen/Kiosk service



	Poor	Average	Good	Very Good	Excellent	Total	Weighted Average
*	7.89%	23.68%	47.37%	15.79%	5.26%		
	3	9	18	6	2	38	2.87

### Q12 Food choices available

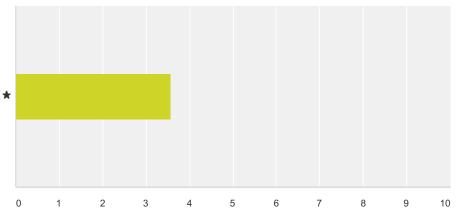




	Poor	Average	Good	Very Good	Excellent	Total	Weighted Average
*	15.79%	39.47%	31.58%	7.89%	5.26%		
	6	15	12	3	2	38	2.47

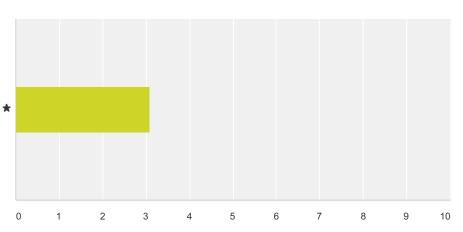
# Q13 Do you have any recommendations relating to the clubroom facilities and services?

# Q14 New Outdoor kitchen, although it is still in the construction stages?



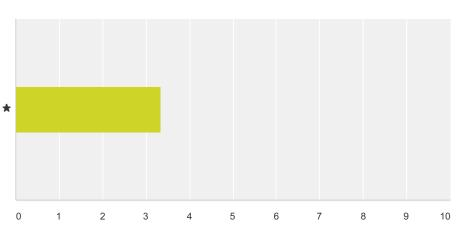
	Poor	Average	Good	Very Good	Excellent	Total	Weighted Average
*	0.00%	9.38%	50.00%	15.63%	25.00%		
	0	3	16	5	8	32	3.56

### Q15 Outdoor BBQ?



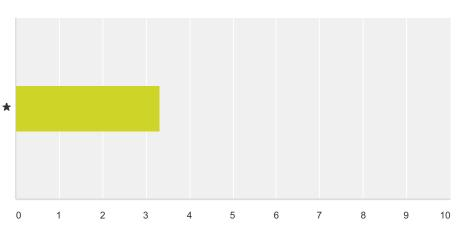
	Poor	Average	Good	Very Good	Excellent	Total	Weighted Average
*	8.11%	18.92%	37.84%	27.03%	8.11%		
	3	7	14	10	3	37	3.08

### Q16 Firepit?



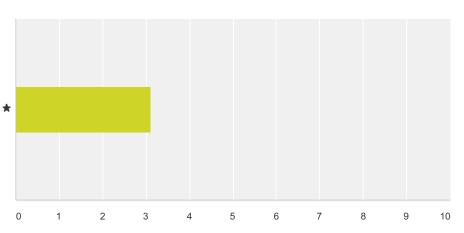
	Poor	Average	Good	Very Good	Excellent	Total	Weighted Average
*	8.11%	8.11%	43.24%	21.62%	18.92%		
	3	3	16	8	7	37	3.35

### **Q17 Boat Parking?**



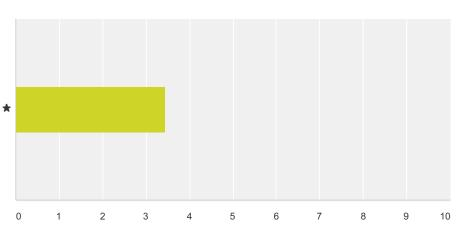
	Poor	Average	Good	Very Good	Excellent	Total	Weighted Average
*	5.41%	5.41%	54.05%	21.62%	13.51%		
	2	2	20	8	5	37	3.32

### Q18 Boat Storage?



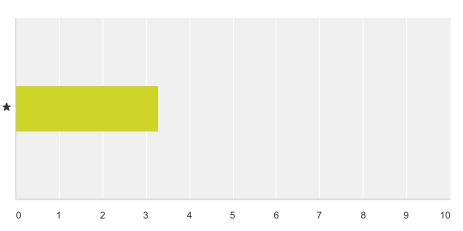
	Poor	Average	Good	Very Good	Excellent	Total	Weighted Average
*	5.71%	17.14%	48.57%	17.14%	11.43%		
	2	6	17	6	4	35	3.11

### Q19 Caravan Parking?



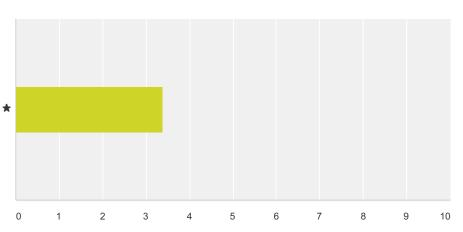
	Poor	Average	Good	Very Good	Excellent	Total	Weighted Average
*	0.00%	12.50%	40.63%	37.50%	9.38%		
	0	4	13	12	3	32	3.44

### Q20 Car Parking?



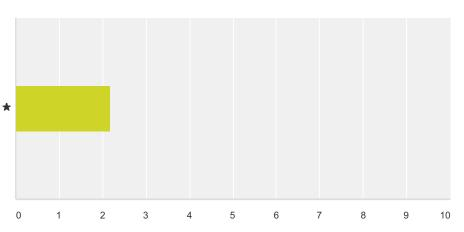
	Poor	Average	Good	Very Good	Excellent	Total	Weighted Average
*	2.78%	16.67%	38.89%	33.33%	8.33%		
	1	6	14	12	3	36	3.28

### **Q21 Access to facilities?**



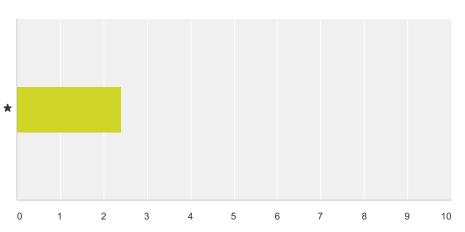
	Poor	Average	Good	Very Good	Excellent	Total	Weighted Average
*	5.56%	2.78%	50.00%	30.56%	11.11%		
	2	1	18	11	4	36	3.39

### Q22 Playground?



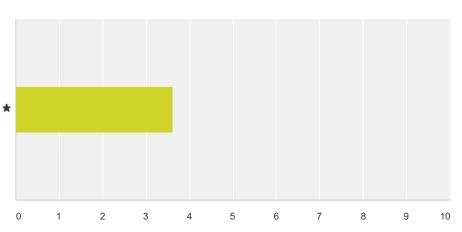
	Poor	Average	Good	Very Good	Excellent	Total	Weighted Average
*	35.29%	29.41%	26.47%	0.00%	8.82%		
	12	10	9	0	3	34	2.18

### Q23 Club Lawns?



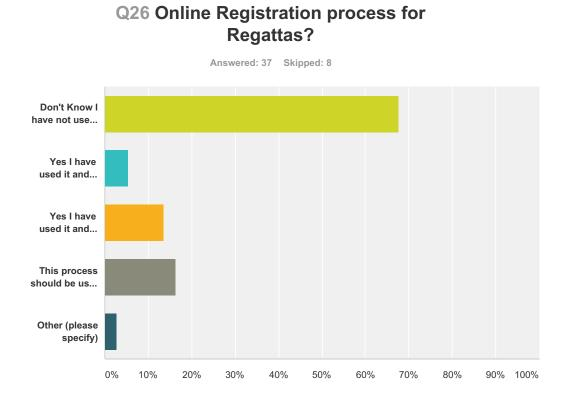
	Poor	Average	Good	Very Good	Excellent	Total	Weighted Average
*	18.92%	37.84%	32.43%	5.41%	5.41%		
	7	14	12	2	2	37	2.41

### Q24 Use of club boats?



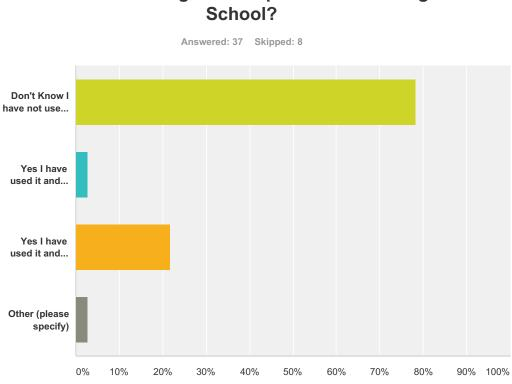
	Poor	Average	Good	Very Good	Excellent	Total	Weighted Average
*	6.06%	6.06%	30.30%	36.36%	21.21%		
	2	2	10	12	7	33	3.61

# Q25 Please feel free to include any recommendations you may have



Answer Choices	Responses	
Don't Know I have not used it	67.57%	25
Yes I have used it and found it difficult	5.41%	2
Yes I have used it and found it easy	13.51%	5
This process should be used for all Regattas	16.22%	6
Other (please specify)	2.70%	1
Total Respondents: 37		

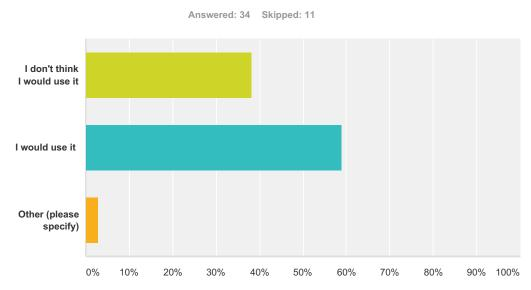
#### 26 / 44



Answer Choices	Responses	
Don't Know I have not used it	78.38%	29
Yes I have used it and found it difficult	2.70%	1
Yes I have used it and found it easy	21.62%	8
Other (please specify)	2.70%	1
Total Respondents: 37		

### **Q27 Online Registration process for Sailing**

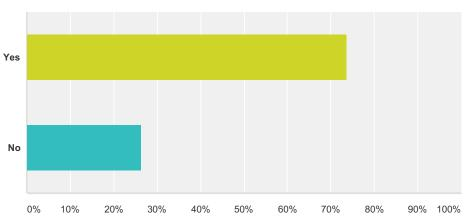
### Q28 Online Registration Process for Special Events?



Answer Choices	Responses	
I don't think I would use it	38.24%	13
I would use it	58.82%	20
Other (please specify)	2.94%	1
Total Respondents: 34		

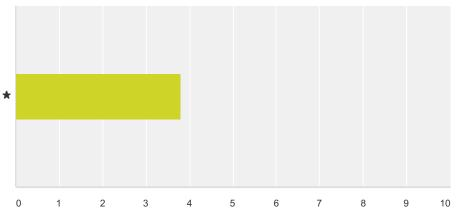
#### 28 / 44

### Q29 Do you know who is on the Sailing Committee?



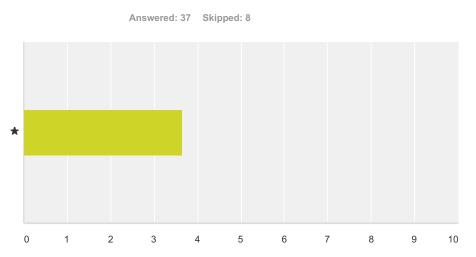
Answer Choices	Responses	
Yes	73.68%	28
No	26.32%	10
Total		38

# Q30 Do you find the club to be friendly and welcoming?



	No	Sometimes	Most of the time	Yes	Always	Total	Weighted Average
*	5.56%	5.56%	22.22%	36.11%	30.56%		
	2	2	8	13	11	36	3.81

# Q31 Do you feel at ease to ask questions of members or the committee?



	No	Sometimes	Most of the time	Yes	Always	Total	Weighted Average
*	5.41%	10.81%	24.32%	32.43%	27.03%		
	2	4	9	12	10	37	3.65

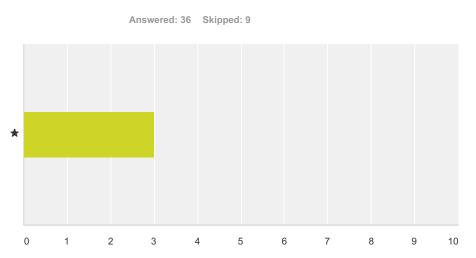
#### Committee members are? Answered: 38 Skipped: 7 Yes No 0% 10% 20% 30% 40% 50% 60% 70% 80% 90% 100%

Answer Choices	Responses
Yes	<b>84.21%</b> 32
No	<b>15.79%</b> 6
Total	38

### Q32 Do you know who the General

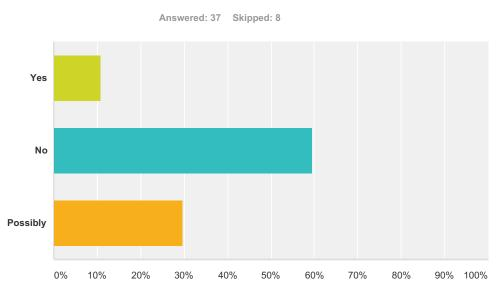
32 / 44

# Q33 Do you find the Committee communicates well with club members

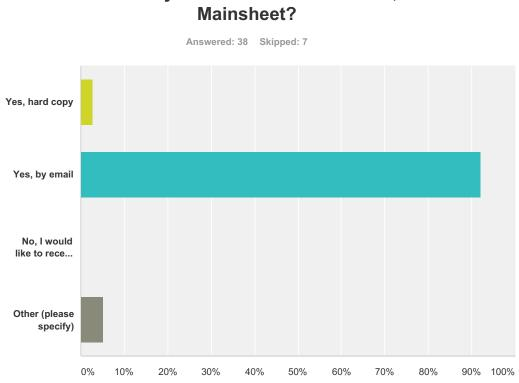


	No	Sometimes	Most of the Time	Yes	Always	Total	Weighted Average
*	5.56%	25.00%	30.56%	36.11%	2.78%		
	2	9	11	13	1	36	3.00

# Q34 Would you be interested in joining the committee?



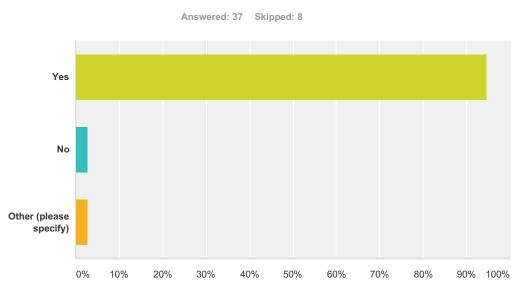
Answer Choices	Responses	
Yes	10.81%	4
No	59.46%	22
Possibly	29.73%	11
Total		37



Answer Choices	Responses
Yes, hard copy	<b>2.63%</b> 1
Yes, by email	<b>92.11%</b> 35
No, I would like to receive it	<b>0.00%</b> 0
Other (please specify)	<b>5.26%</b> 2
Total	38

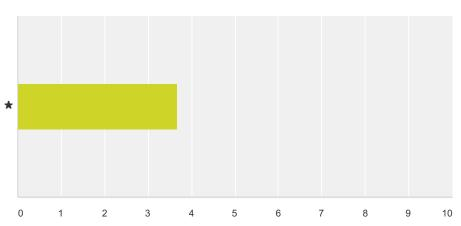
### Q35 Do you receive our newsletter,

### Q36 Does Mainsheet keep you adequately informed of activities and events at the Club?



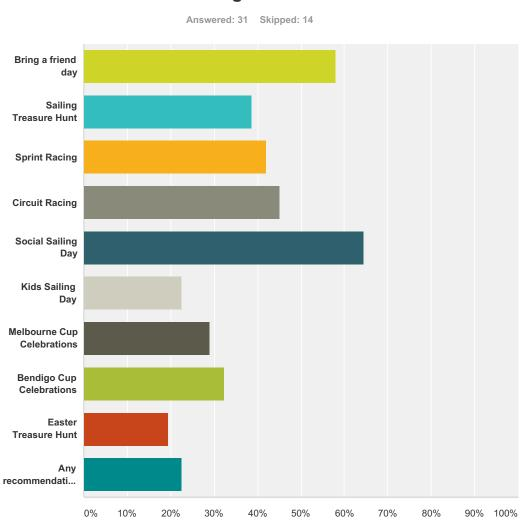
Answer Choices	Responses	
Yes	94.59%	35
No	2.70%	1
Other (please specify)	2.70%	1
Total		37

# Q37 Do you feel we are a family friendly club?



		No	Sometimes	Most of the time	Yes	Always	Total	Weighted Average
*	7	7.89%	0.00%	26.32%	47.37%	18.42%		
		3	0	10	18	7	38	3.68

### Q38 Please feel free to make comments or recommendations here

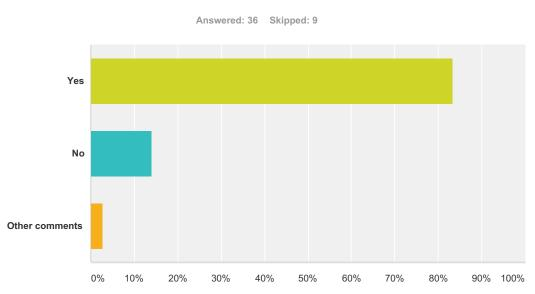


Answer Choices	Responses	
Bring a friend day	58.06%	18
Sailing Treasure Hunt	38.71%	12
Sprint Racing	41.94%	13
Circuit Racing	45.16%	14
Social Sailing Day	64.52%	20
Kids Sailing Day	22.58%	7
Melbourne Cup Celebrations	29.03%	9
Bendigo Cup Celebrations	32.26%	10
Easter Treasure Hunt	19.35%	6
Any recommendations you may have	22.58%	7

### Q39 Would you be interested in any of the following activities?

Total Respondents: 31

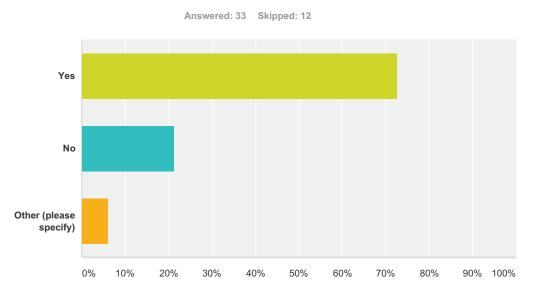
#### Q40 Are you aware that all sailing/adult members are required to contribute to duty in the Rescue Boat, Start Boat and Canteen?



Answer Choices	Responses	
Yes	83.33%	30
No	13.89%	5
Other comments	2.78%	1
Total		36

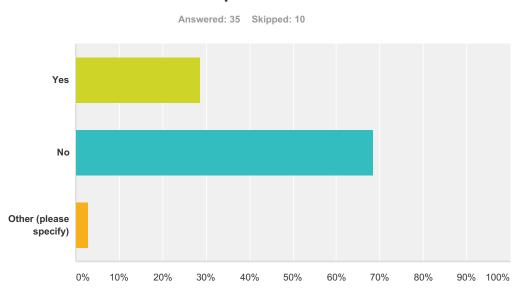
Q41 All members are required to attend/participate in at least two working bees each year. Are there any specific areas or skills you could contribute?

#### Q42 Are you aware that Caravan site holders are required to participate in at least one caravan working bee per year?



Answer Choices	Responses	
Yes	72.73%	24
No	21.21%	7
Other (please specify)	6.06%	2
Total		33

#### Q43 In preference to attending working bees, would you be prepared to pay an additional service fee on your membership of \$100 per annum?



Answer Choices	Responses	
Yes	28.57%	10
No	68.57%	24
Other (please specify)	2.86%	1
Total		35